2020 Report

Claims - Complaints - Appeals

Mental Health &
Substance Use Disorder Benefits

and

Network Adequacy

For the Period January 1, 2019 - December 31, 2019

Executive Summary

As required by § 38.2-3412.1 of the Code of Virginia and in accordance with the federal Mental Health Parity and Addiction Equity Act of 2008, P.L. 110-343, mental health and substance use disorder benefits provided by group and individual health insurance coverage must be in parity with medical and surgical benefits coverage. Further, Subsection G of Chapter 649 of the 2020 General Assembly requires:

The Bureau of Insurance (the Bureau), in consultation with health carriers providing coverage for mental health and substance use disorder benefits pursuant to this section, shall develop reporting requirements regarding denied claims, complaints, appeals, and network adequacy involving such coverage set forth in this section. By September 1 of each year, the Bureau shall (i) compile the information for the preceding year into a report that ensures the confidentiality of individuals whose information has been reported and is written in nontechnical, readily understandable language; (ii) make the report available to the public by, among such other means as the Bureau finds appropriate, posting the reports on the Bureau's website; and (iii) submit the report to the House Committee on Labor and Commerce and the Senate Committee on Commerce and Labor.

Managed Care Health Insurance Plans ("MCHIPs") licensed in Virginia currently submit annual reports on claims, complaints and appeals to the Virginia Department of Health and to the State Corporation Commission Bureau of Insurance (the "Bureau") pursuant to §§ 32.1-137.6 C and 38.2-5804 of the Code of Virginia. However, specific information related to claims, complaints and appeals for mental health and substance use services could not be gleaned from the reports. Therefore, a separate survey was developed by the Bureau in conjunction with the Virginia Association of Health Plans ("VAHP"), and with health carriers that provide the majority of fully-insured health insurance in Virginia that are not members of VAHP, along with major input from the Virginia Department of Behavioral Health and Developmental Services. Through this survey, the Bureau receives information to help it analyze whether claims, complaints and appeals related to mental health and substance use disorder benefits are being treated in parity with claims, complaints and appeals related to medical/surgical benefits.

The report's finding on parity within network adequacy is included as an addendum separate from the general reporting of parity comparisons of metal health and substance use

abuse benefits to medical and surgical benefits.

The results of the 2020 survey, which contains information related to calendar year 2019, are provided in this report. Overall, the survey results suggest that health insurance carriers generally treat claims, complaints and appeals related to mental health and substance use disorder benefits in parity with claims, complaints and appeals related to medical/surgical benefits.

The Bureau has provided initial results from its Network Adequacy parity analysis and will continue to monitor these results to identify any areas of concern.

Overview

The Bureau surveyed 16 health carriers identified as insuring greater than 5,000 lives in Virginia in the individual, small group, and large group health insurance markets during the 2019 calendar year. In total, these carriers reported more than 1.7 million covered lives. Carriers were requested to report information specific to three benefit categories:

Medical/Surgical Benefits, Mental Health Benefits, and Substance Use Disorder Benefits. Further, the carriers were required to report data for the 2019 calendar year related to these specific three benefit categories for:

- Claims paid, denied and the reason for the denial;
- Complaints received and processed;
- Internal appeals processed; and
- External reviews processed.

Generally, and from year to year, the report serves to provide an overview of the surveyed data.

As required by § 38.2-3412.1 of the Code of Virginia and in accordance with the federal Mental Health Parity and Addiction Equity Act of 2008, P.L. 110-343, mental health and substance use disorder benefits provided by group and individual health insurance coverage shall be in parity with the medical and surgical benefits coverage. The report provides an observation of claims, complaints and appeal denials as well as network adequacy for coverage of mental health benefits and substance use disorder benefits, compared to medical/surgical benefit coverage, based on the surveyed data.¹

¹ To protect the confidentiality of the individual member and health carrier the report only provides data in the aggregate. None of the data in the report pertains to any one individual or health carrier; rather, it is a compilation of the total data reported by the health carriers in response to each surveyed question.

Section I. Claims

Overview

Carriers surveyed reported a total of 42,465,433 claims received with 5,418,407 (12.8%) of claims being denied. Each carrier reported whether each denied claim related to medical/surgical, mental health, or substance use disorder benefits. The claims reported in each of these three benefit categories were broken into five separate claims categories: Office Visit Claims, All Other Outpatient Claims, Inpatient Claims, Emergency Care Claims, and Outpatient Prescription (Rx) Drug Transactions. Tables 1, 2, and 3 below provide the breakdown into the five claim categories of the total claims handled in each benefit category.

Table 1. Claims Overview – Medical/Surgical Benefits

Claim Category: Medical/ Surgical Benefits	Total Claims Received	Claims Paid	Claims Denied	% Denied to Total Claims
Office Visit Claims	11,090,298	10,502,251	588,047	5.3%
All Other Outpatient Claims	12,547,807	11,820,812	726,995	5.8%
Inpatient Claims	1,308,708	1,183,825	124,883	9.5%
Emergency Care Claims	1,131,955	1,072,716	59,239	5.2%
Outpatient Rx Drug Transactions	12,723,368	9,393,215	3,330,153	26.2%
Totals:	38,802,136	33,972,819	4,829,317	12.4%

Table 2. Claims Overview – Mental Health Benefits

Claim Category: Medical/ Surgical Benefits	Total Claims Received	Claims Paid	Claims Denied	% Denied to Total Claims
Office Visit Claims	1,068,827	1,009,047	59,780	5.6%
All Other Outpatient Claims	228,748	201,298	27,450	12.0%
Inpatient Claims	54,188	47,481	6,707	12.4%
Emergency Care Claims	54,524	51,335	3,189	5.8%
Outpatient Rx Drug Transactions	1,771,946	1,342,060	429,886	24.3%
Totals:	3,178,233	2,651,221	527,012	16.6%

Table 3. Claims Overview – Substance Use Disorder Benefits

Claim Category: Substance Use Disorder	Total Claims Received	Claims Paid	Claims Denied	% Denied to Total Claims
Office Visit Claims	253,948	239,795	14,153	5.6%
All Other Outpatient Claims	119,648	101,256	18,392	15.4%
Inpatient Claims	34,972	29,748	5,224	14.9%
Emergency Care Claims	17,374	16,079	1,295	7.5%
Outpatient Rx Drug Transactions	59,122	36,108	23,014	38.9%
Totals:	485,064	422,986	62,078	12.8%

Denied Claim Ratios

The following charts compare the ratios of denied claims to total claims for medical/surgical, mental health, and substance use disorder benefits. Figure 1 shows that the denial rate for claims related to mental health benefits are 4.2% greater than that for medical surgical benefits and 3.8% greater than that for substance use disorder benefits.

Ratio of Denied Claims to Total Claims by Type All Claims Compared to Medical/Surgical Visits as Standard for Parity 18.0% 16.0% 14.0% 12.0% 10.0% 8.0% 6.0% 4.0% 2.0% 0.0% Substance Use Mental Health Medical/Surgical Disorder Denied Ratio 16.6% 12.4% 12.8%

Figure 1. Denied Claims Ratio – All Claims

Claim denials were further broken down by the type of service and benefit category. Figure 2 shows the denial rate for Office Visit Claims (such as physician visits) is the same for both mental health and substance use disorder benefits while the denial rate for medical/surgical office visits is only 0.2% greater.

Ratio of Denied Claims to Total Claims by Type

Office Visit Claims

Compared to Medical/Surgical Visits as Standard for Parity

7.0%
6.0%
5.0%
4.0%
3.0%
2.0%

1.0%0.0%

Denied Ratio

Mental Health

5.6%

Figure 2. Denied Claims Ratio – Office Visit Claims

Figures 3, 4, and 5 show that the denial ratio for All Other Outpatient Claims (such as outpatient surgery, facility charges for day treatment centers, laboratory charges, or other medical items), Inpatient Claims and Emergency Care Claims related to substance use disorder benefits exceeds claims denied for mental health benefits and medical/surgical benefits in those categories.

Medical/Surgical

5.8%

Substance Use

Disorder

5.6%

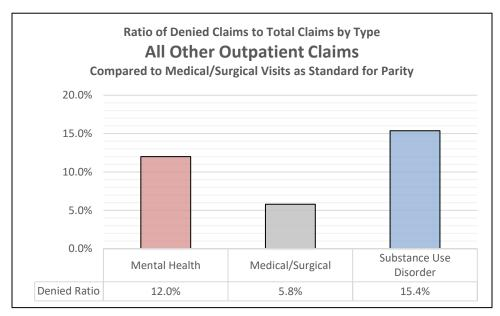


Figure 3. Denied Claims Ratio – All Other Outpatient Claims

Figure 4. Denied Claims Ratio – Inpatient Claims

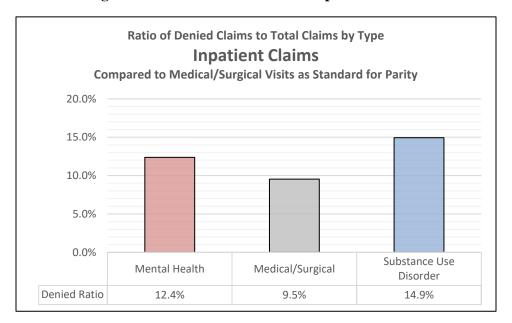


Figure 5. Denied Claims Ratio – Emergency Care Claims

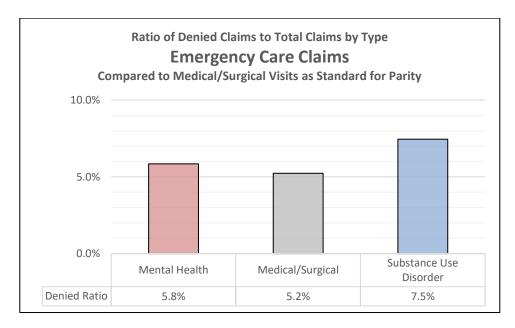
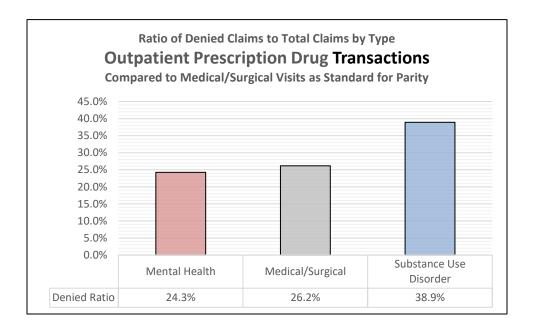


Figure 6 shows that the denial rate for Outpatient Prescription Drug Transactions related to substance use disorder benefits exceeds claims denied for medical/surgical benefits or mental health benefits.





Attachment A of the report provides an explanation of the reasons for a denial, the top three reasons for claim denials, and the number of denied claims under six general denial categories.

Section II. Complaints

Overview

Carriers were requested to provide the number of complaints submitted to the carrier by either covered persons or the Bureau during 2019 as well as the number of complaints the carrier closed during 2019. A total of 10,812 complaints were reported by the 15 carriers completing the survey. This information was broken down into five complaint areas for each of the three benefit categories: Access to Health Care Services, Utilization Management, Practitioners/Providers, Administrative/Service, and Claims Processing. These five areas are further explained in Attachment B, Complaint Areas.

Table 4 shows the number of complaints for the respective complaint area and whether the complaint was related to a medical/surgical benefit, mental health benefit, or substance use disorder benefit. Table 5 shows the ratio of the number of complaints in each complaint area, broken down by benefit category to the total of all complaints in each complaint area and in total by benefit category.

Table 4. Total Complaints

	Medical/ S Benef	_	Mental Bene		Substan Disorder		All Com	plaints
Number of Complaints Related to:	Submitted During Year	Closed During Year	Submitted During Year	Closed During Year	Submitted During Year	Closed During Year	Submitted During Year	Closed During Year
Access to Health Care Services	496	490	34	31	1	1	534	522
Utilization Management	2,334	2,277	124	123	40	40	2,498	2,440
Practitioners/ Providers	86	85	1	1	0	0	87	86
Administrative/ Service	1,555	1,511	68	66	9	9	1,632	1,586
Claims Processing	6,033	5,953	25	25	6	6	6,064	5,984
Totals	10,504	10,316	252	246	56	56	10,812	10,618

Table 5. Ratio of Complaints to Their Respective Total

	Medical/ Bene	•	Mental Bene		Substan Disorder		All Com	plaints
Number of Complaints Related to:	Submitted During Year	Closed During Year	Submitted During Year	Closed During Year	Submitted During Year	Closed During Year	Submitted During Year	Closed During Year
Access to Health Care Services	4.7%	4.7%	13.5%	12.6%	1.8%	1.8%	4.9%	4.9%
Utilization Management	22.2%	22.1%	49.2%	50.0%	71.4%	71.4%	23.1%	23.0%
Practitioners/ Providers	0.8%	0.8%	0.4%	0.4%	0.0%	0.0%	0.8%	0.8%
Administrative/ Service	14.8%	14.6%	27.0%	26.8%	16.1%	16.1%	15.1%	14.9%
Claims Processing	57.4%	57.7%	9.9%	10.2%	10.7%	10.7%	56.1%	56.4%
Totals	10,504	10,316	252	242	56	7	10,812	10,618
Ratio to All Complaints	97.1%	97.1%	2.3%	2.3%	0.5%	0.5%	100.0%	100.0%

Complaint Ratios

The following charts demonstrate how the different areas of complaints related to mental health or substance use disorder benefits compare to those complaint areas for medical/surgical services, which comprised 97.1% of all complaints. For example, of the total complaints carriers received for medical/surgical benefits, 4.7% pertain to complaints regarding access to health care services, whereas 13.5% of the total complaints carriers received for mental health benefits were due to access to health care services. At the same time there was only 1.8% of complaints regarding access to care for substance use disorder benefits; utilization management produced the greatest percentage of complaints in this benefit category, 71.4%. The charts below are an illustration of the respective ratios.

Attachment B of the report provides examples of the complaints that fall into the five areas of complaints.

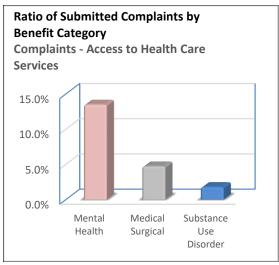


Figure 7. Access to Health Care Services Complaints

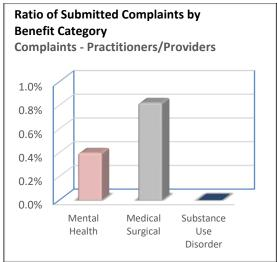


Figure 9. Complaints regarding Practitioners/Providers

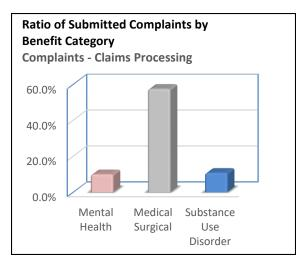


Figure 11. Claims Processing Complaints

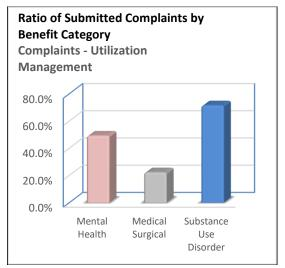


Figure 8. Utilization of Management Complaints

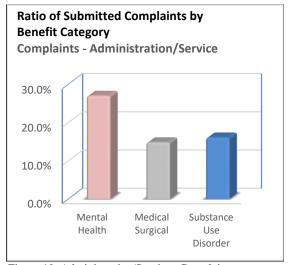


Figure 10. Administrative/Services Complaints

Section III. Appeals

Internal Appeals

An internal appeal is filed by a healthcare provider or consumer to obtain approval for services an MCHIP has denied as the result of utilization review or an administrative denial. The appeal could concern a denied request for pre-authorization, which is a pre-service appeal, or the appeal could concern services that have already been provided or that do not require pre-authorization, which is a post-service appeal. The defining characteristic of the internal appeal process is that the MCHIP makes the determination. Depending upon the particular MCHIP and an individual's health plan, the person may have one or two levels of internal appeal. Pre-service appeals must be decided within 30 days, and post-service appeals must be decided within 60 days. For situations involving a serious medical condition where a quicker response is required, a person or the healthcare provider can request an urgent care appeal. In such a case, the MCHIP has 72 hours to make a decision.

The health carriers responding to the survey reported that a total of 8,478 internal appeals were processed and closed in 2019, down from 11,849 closed in 2018. Table 6 shows the number of appeals related to the denial of benefits for medical/surgical, mental health, and substance use disorder services and the results of those appeals. Figures 12-14 demonstrate the appeal outcome for the three benefit categories.

Table 6. Closed Internal Appeals

Closed Internal Appeals	Number Related to Medical/ Surgical Benefits	Number Related to Mental Health Benefits	Number Related to Substance Use Disorder Benefits
Internal Appeals – Denial Upheld	4,993	116	41
Internal Appeals – Denial Partially Upheld	179	2	2
Internal Appeals – Denial Overturned	3,067	59	19
Total Closed Internal Appeals	<u>8,239</u>	<u>177</u>	<u>62</u>



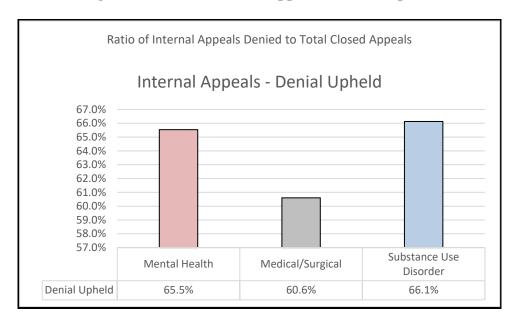
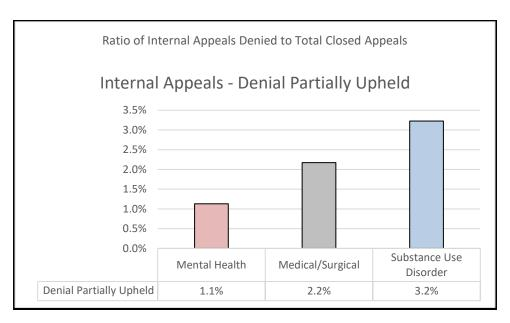


Figure 13. Closed Internal Appeals - Denial Partially Upheld



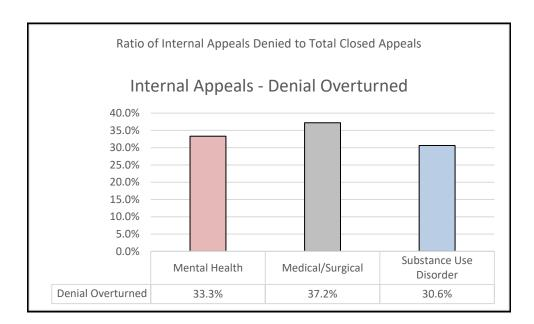


Figure 14. Closed Internal Appeals – Denial Overturned

External Review

When a consumer with a fully-insured Virginia policy receives a denial after completing the health carrier's internal appeals process (unless it is an emergency in which case completion is not required), there is an external review process available that is administered by the Bureau. There are two kinds of denials which may be subject to an external review:

- A denial that involves a finding that services are not medically necessary; or
- A denial that involves a determination that a treatment is experimental or investigational.

The consumer or his authorized representative may file a written request for an external review within 120 days of the date the consumer receives the health carrier's final decision. The notice sent by the health carrier should provide instructions for when and how the request must be filed. One of the Bureau's approved Independent Review Organization's ("IRO") external reviewers is then assigned the external review on a random basis, taking into account any potential conflict of interest. The IRO will issue a final decision within 45 days for a standard external review and within either 72 hours or six days for an expedited review, depending on whether or not the review relates to a treatment denied on the basis that it is experimental or investigational. The IRO will either uphold the health carrier's denial or overturn it. The health carrier is required by law to accept the external reviewer's decision.

The health carriers responding to the survey reported that 133 external reviews were performed in 2019. Table 7 shows the number of closed external reviews related to medical/surgical, mental health, or substance use disorder benefits and the results of those external reviews. Figures 15 and 17 demonstrate the frequency with which denials were upheld or overturned in external reviews for medical/surgical benefits, mental health benefits, and substance use disorder benefits. As shown in Figure 16, there were no external review decisions regarding mental health or substance use disorder that resulted in a denied appeal being partially upheld during 2019.

Table 7. Closed External Reviews

Closed External Reviews	Number Related to Medical/ Surgical Benefits	Number Related to Mental Health Benefits	Number Related to Substance Use Disorder Benefits
External Reviews – Denial Upheld	71	9	3
External Reviews – Denial Partially Upheld	0	0	0
External Reviews – Denial Overturned	47	3	0
Total Closed External Reviews	<u>118</u>	<u>12</u>	<u>3</u>

Figure 15. Closed External Reviews - Denial Upheld

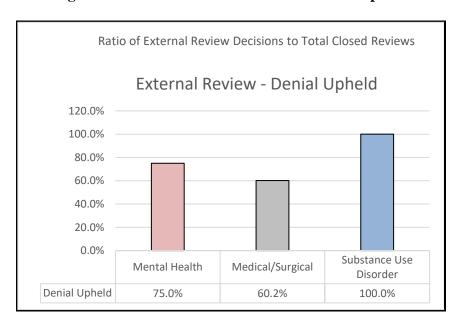


Figure 16. Closed External Reviews – Denial Partially Upheld

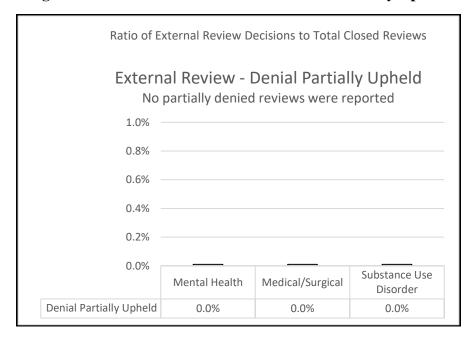
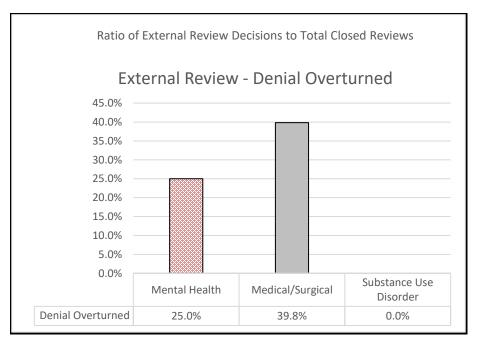


Figure 17. Closed External Reviews – Denial Overturned



Conclusion

This report provides an overview of how health carriers respond to submitted claims, complaints received, and requests regarding health benefit plan enrollees' appeals of a coverage denial as an internal appeal or external review insofar as the claim, complaint or appeal was related to a health care service for medical/surgical benefits, mental health benefits, or substance use disorder benefits.

The carriers reported that of some 5.4 million denied claims, 10.9% were denied for health care services relating to mental health benefits (9.7%) or substance use disorder benefits (1.2%). When comparing the ratio of denied claim to total claims by type, mental health claims are denied at a higher rate (16.6%) than substance use disorder claims (12.8%), and medical/surgical benefits claims (12.4%). The aggregated data in the report shows that depending on the type of claim (office visits, other outpatient claims, inpatient claims, emergency care claims or outpatient prescription drug transactions), claims were generally denied more frequently for mental health benefits (3 of 5 categories) and substance use disorder (4 of 5 categories) than claims for medical/surgical benefits.

There was a total of 10,816 complaints reported as received in 2019 with 308 complaints (2.9%) representing a complaint on mental health or substance use disorder benefits. Of these, the largest complaint category was utilization management (164), while the fewest complaints were received in the category concerning practitioners or providers (1).

The carriers reported 239 closed internal appeals of claim denials for mental health or substance use disorder benefits with 207 (86.6%) having the denials upheld. Of the remaining closed internal appeals, the claim denial was overturned in 78 cases with 4 partially overturned. There were 15 closed external reviews with 12 (80%) having the denial upheld and 3 (20%) having the claim denial overturned.

The information requested and obtained was based on the carriers' data recorded and provided to the Bureau for the calendar year ending December 31, 2019. The information presented in this report is on an aggregated basis. Given that, it is difficult to provide an overall conclusion whether all carriers are complying with statutory requirements relating to parity. However, with the data obtained for this report, the Bureau continues to examine individual carrier mental health parity practices through its Life and Health Market Conduct Section.

Attachment A

Claim Denial Reasons

Carriers were asked to report to the Bureau the total number of claims denied for which the denial would leave the member responsible for payment and to identify the top three denial reasons in each of the three benefit categories: Medical/ Surgical ("M/S"), Mental Health ("MH") and Substance Use Disorder ("SUD").

Carriers reported that a total of 3,908,261 denials out of the 5,418,407 total claims denials reported in "Section I. Claims" could be attributed to each carrier's top three claim denial reasons. This means that 1,510,146 reported claim denials were for reasons other than each carrier's top three reasons.

Table A-1. shows the top three claim denial reasons across all carriers surveyed by the number of claim denials in each benefit category. ¹

Table A-1. Top Three Denial Reasons by Ranking

Denial Reason by Benefit Category	Number of Denials	Rank	% of Total by Category Table A-3		
Medical/Surgical					
Exceeds benefit limits (contractual)	896,583	1	26%		
Prescription refill too soon	696,125	2	20%		
Services not preauthorized/Referral not obtained	436,295	3	13%		
Mental Health					
Prescription refill too soon	146,817	1	31%		
Exceed benefit limits (contractual)	120,653	2	26%		
Individual ineligible/not insured when the services were provided	78,791	3	17%		
Substance Use Disorders					
Individual ineligible/not insured when the services were provided	10,032	1	29%		
Not a covered benefit/service contractually excluded	5,212	2	15%		
Provider not participating with the individual's plan (See Note 1)	4,772	3	14%		

For purposes of the report, the Bureau consolidated the reasons reported by carriers as the top three claim denial reasons into six general categories. Table A-2. shows those denial reasons reported by carriers and organizes those reasons into general categories. Table A-3. shows the number of all denied claims attributable to each general category, broken down by benefit category.

¹ Note: In approximately 40% of the denials, the third-ranked reason for SUD claims shown in Table A-1 were reported by a single carrier writing "narrow-network" coverage in Virginia in 2019.

Table A-2. Denial Reasons by General Category

Denials related to non-covered benefits or services:

Exceeds benefit limits (contractual)

Not a covered benefit/service contractually excluded

Individual ineligible/not insured when the services were provided

Other (Explain): Workers Compensation

Denials related to prescription drug claims:

Prescription refill too soon

Rejected - Drug Utilization Review

Filled after coverage terminated

Does not meet step therapy protocol

Denials related to preauthorization or precertification:

Services not preauthorized/Referral not obtained

Claim submitted does not match prior authorization

Denials related to provider or administrative billing:

Provider billed incorrectly

Exceeds deadline for timely filing - member responsible

Incomplete information filed

Amount exceeds UCR/Allowable Charge

COB - plan is secondary

PCP not selected

The quantity of units billed exceeds the medically unlikely edit limit.

Other (Explain): The # of units reported exceeds the typical frequency per day.

Other (Explain): Submitted procedure disallowed because it is incidental to code billed on same date of service.

Other (Explain): ITS No Hold Harmless Allowable Override

Other (Explain): This service is not allowed because it is part of a CMS NCCI Column 1/ Column 2 edit that includes a procedure or service on a prior claim.

Other (Explain): The member's plan provides coverage for charges that are reasonable and appropriate as determined by [insurance company]. This procedure exceeds the maximum number of services allowed under [insurance company] quidelines for a single date of service.

Other (Explain): The member's plan provides coverage for charges that are reasonable and appropriate. The charge for this service does not meet this requirement of the member's plan of benefits because this service is considered mutually exclusive to another procedure performed on the same date of service.

Other (Explain): The procedure is disallowed because this service or a component of this service was previously billed by another health care professional.

Other (Explain): Submitted procedure code is disallowed because the primary related service was not reported on the claim or was denied for other reason.

Other (Explain): Claim Paid at 0 for 60 Day Grace Period

Other (Explain): No charges are eligible for payment due to Medicare provider's obligation or Medicare has paid full charges.

Other (Explain): Claim line denied by external bundling/fraud detection system

Other (Explain): Not covered overutilizes services

Other (Explain): Duplicate charges

Other (Explain): Facility's daily rate includes charges.

Other (Explain): Benefits for this service are included in the payment.

Denials related to no-participating provider, out-of-network, out of service area or other such denial reason:

Provider not participating with the individual's plan

Provider/Facility not a covered provider/facility type for this service

Rendering Clinician has not been individually credentialed

Other (Explain): Claim is not payable under our service area; must be filed to the Payer/Plan in the service area received.

Denials related to not medically necessary or inappropriate service:

Not Medically Necessary

Inappropriate level of care/inappropriate place of service/inappropriate treatment for condition or circumstance

Provider/Facility not a covered provider/facility type for this service

Experimental/Investigational

Table A-3. Number of Claims Denied by General Categories

	All	M/S	МН	SUD
General Categories	3,908,866	3,405,866	467,671	34,724
Non-covered benefits or services	1,880,400	1,658,228	205,813	16,359
Prescription drug services	1,064,594	859,837	203,384	1,373
Preauthorization or precertification	444,612	436,295	4,563	3,754
Provider or administrative billing	306,130	255,715	43,184	7,231
Non-participating providers or out of network/service area	147,194	133,368	9,014	4,812
Medical necessity or inappropriate service	65,331	62423	1,713	1,195

Attachment B

Complaint Areas

A. Access to Health Care Services 1 Geographic access limitations to providers and practitioners Availability of Primary Care Providers/Specialists/Behavioral and Mental Healt Providers 3 Primary Care Provider after-hour access 4 Access to urgent care and emergency care 5 Out of network access 6 Availability and timeliness of provider appointments and provision of services Availability of outpatient services with the network (to include home health agency hospice, labs, physical therapy, and radiation therapy) 8 Enrollee provisions to allow transfers to another Primary Care Provider 9 Patient abandonment by Primary Care Provider Pharmaceuticals (based upon patient's condition, the use of generic drugs very brand name drugs) Access to preventative care (immunizations, prenatal exams, sexually transmit diseases, alcohol, cancer screening, coronary, smoking) B. Utilization Management 1 Denial of medically appropriate services covered within the enrollee contract Limitations on hospital length of stays for stays covered within the enrollee contract Imaginess of preauthorization reviews based on urgency Inappropriate setting for care, i.e. procedure done in an outpatient setting that she performed in an inpatient setting 5 Criteria for experimental care 6 Unnecessary tests or lack of appropriate diagnostic tests 7 Denial of specialist referrals allowed within the contract	sus tted
2 Providers 3 Primary Care Provider after-hour access 4 Access to urgent care and emergency care 5 Out of network access 6 Availability and timeliness of provider appointments and provision of services 7 Availability of outpatient services with the network (to include home health agency hospice, labs, physical therapy, and radiation therapy) 8 Enrollee provisions to allow transfers to another Primary Care Provider 9 Patient abandonment by Primary Care Provider Pharmaceuticals (based upon patient's condition, the use of generic drugs very brand name drugs) Access to preventative care (immunizations, prenatal exams, sexually transmit diseases, alcohol, cancer screening, coronary, smoking) B. Utilization Management 1 Denial of medically appropriate services covered within the enrollee contract 2 Limitations on hospital length of stays for stays covered within the enrollee contract 1 Imaginess of preauthorization reviews based on urgency 1 Inappropriate setting for care, i.e. procedure done in an outpatient setting that she be performed in an inpatient setting 5 Criteria for experimental care 6 Unnecessary tests or lack of appropriate diagnostic tests	sus tted
3 Primary Care Provider after-hour access 4 Access to urgent care and emergency care 5 Out of network access 6 Availability and timeliness of provider appointments and provision of services Availability of outpatient services with the network (to include home health agence hospice, labs, physical therapy, and radiation therapy) 8 Enrollee provisions to allow transfers to another Primary Care Provider 9 Patient abandonment by Primary Care Provider Pharmaceuticals (based upon patient's condition, the use of generic drugs very brand name drugs) Access to preventative care (immunizations, prenatal exams, sexually transming diseases, alcohol, cancer screening, coronary, smoking) B. Utilization Management 1 Denial of medically appropriate services covered within the enrollee contract Limitations on hospital length of stays for stays covered within the enrollee contract Limitations of preauthorization reviews based on urgency Inappropriate setting for care, i.e. procedure done in an outpatient setting that she be performed in an inpatient setting Criteria for experimental care Unnecessary tests or lack of appropriate diagnostic tests	sus tted
4 Access to urgent care and emergency care 5 Out of network access 6 Availability and timeliness of provider appointments and provision of services Availability of outpatient services with the network (to include home health agence hospice, labs, physical therapy, and radiation therapy) 8 Enrollee provisions to allow transfers to another Primary Care Provider 9 Patient abandonment by Primary Care Provider Pharmaceuticals (based upon patient's condition, the use of generic drugs ver brand name drugs) Access to preventative care (immunizations, prenatal exams, sexually transmit diseases, alcohol, cancer screening, coronary, smoking) B. Utilization Management 1 Denial of medically appropriate services covered within the enrollee contract Limitations on hospital length of stays for stays covered within the enrollee contract Limitations of preauthorization reviews based on urgency Inappropriate setting for care, i.e. procedure done in an outpatient setting that she be performed in an inpatient setting Criteria for experimental care Unnecessary tests or lack of appropriate diagnostic tests	sus tted
5 Out of network access 6 Availability and timeliness of provider appointments and provision of services Availability of outpatient services with the network (to include home health agency hospice, labs, physical therapy, and radiation therapy) 8 Enrollee provisions to allow transfers to another Primary Care Provider 9 Patient abandonment by Primary Care Provider Pharmaceuticals (based upon patient's condition, the use of generic drugs very brand name drugs) Access to preventative care (immunizations, prenatal exams, sexually transmit diseases, alcohol, cancer screening, coronary, smoking) B. Utilization Management 1 Denial of medically appropriate services covered within the enrollee contract Limitations on hospital length of stays for stays covered within the enrollee contract Timeliness of preauthorization reviews based on urgency Inappropriate setting for care, i.e. procedure done in an outpatient setting that she be performed in an inpatient setting Criteria for experimental care Unnecessary tests or lack of appropriate diagnostic tests	sus tted
Availability of outpatient services with the network (to include home health agency hospice, labs, physical therapy, and radiation therapy) 8	sus tted
7 hospice, labs, physical therapy, and radiation therapy) 8 Enrollee provisions to allow transfers to another Primary Care Provider 9 Patient abandonment by Primary Care Provider Pharmaceuticals (based upon patient's condition, the use of generic drugs ver brand name drugs) Access to preventative care (immunizations, prenatal exams, sexually transmi diseases, alcohol, cancer screening, coronary, smoking) B. Utilization Management 1 Denial of medically appropriate services covered within the enrollee contract 2 Limitations on hospital length of stays for stays covered within the enrollee col 3 Timeliness of preauthorization reviews based on urgency Inappropriate setting for care, i.e. procedure done in an outpatient setting that sh be performed in an inpatient setting 5 Criteria for experimental care 6 Unnecessary tests or lack of appropriate diagnostic tests	sus tted
8 Enrollee provisions to allow transfers to another Primary Care Provider 9 Patient abandonment by Primary Care Provider Pharmaceuticals (based upon patient's condition, the use of generic drugs ver brand name drugs) Access to preventative care (immunizations, prenatal exams, sexually transmi diseases, alcohol, cancer screening, coronary, smoking) B. Utilization Management 1 Denial of medically appropriate services covered within the enrollee contract Limitations on hospital length of stays for stays covered within the enrollee coronary inappropriate setting for care, i.e. procedure done in an outpatient setting that she performed in an inpatient setting Criteria for experimental care Unnecessary tests or lack of appropriate diagnostic tests	ntract
9 Patient abandonment by Primary Care Provider 10 Pharmaceuticals (based upon patient's condition, the use of generic drugs ver brand name drugs) 11 Access to preventative care (immunizations, prenatal exams, sexually transmi diseases, alcohol, cancer screening, coronary, smoking) B. Utilization Management 1 Denial of medically appropriate services covered within the enrollee contract 2 Limitations on hospital length of stays for stays covered within the enrollee coronary. 3 Timeliness of preauthorization reviews based on urgency 1 Inappropriate setting for care, i.e. procedure done in an outpatient setting that she be performed in an inpatient setting 5 Criteria for experimental care 6 Unnecessary tests or lack of appropriate diagnostic tests	ntract
Pharmaceuticals (based upon patient's condition, the use of generic drugs ver brand name drugs) Access to preventative care (immunizations, prenatal exams, sexually transmi diseases, alcohol, cancer screening, coronary, smoking) B. Utilization Management Denial of medically appropriate services covered within the enrollee contract Limitations on hospital length of stays for stays covered within the enrollee coronated in a property larger of the performed in an inpatient setting Criteria for experimental care Unnecessary tests or lack of appropriate diagnostic tests	ntract
Access to preventative care (immunizations, prenatal exams, sexually transmi diseases, alcohol, cancer screening, coronary, smoking) B. Utilization Management Denial of medically appropriate services covered within the enrollee contract Limitations on hospital length of stays for stays covered within the enrollee coronal Timeliness of preauthorization reviews based on urgency Inappropriate setting for care, i.e. procedure done in an outpatient setting that she be performed in an inpatient setting Criteria for experimental care Unnecessary tests or lack of appropriate diagnostic tests	ntract
diseases, alcohol, cancer screening, coronary, smoking) B. Utilization Management Denial of medically appropriate services covered within the enrollee contract Limitations on hospital length of stays for stays covered within the enrollee coronal Timeliness of preauthorization reviews based on urgency Inappropriate setting for care, i.e. procedure done in an outpatient setting that she performed in an inpatient setting Criteria for experimental care Unnecessary tests or lack of appropriate diagnostic tests	ntract
B. Utilization Management Denial of medically appropriate services covered within the enrollee contract Limitations on hospital length of stays for stays covered within the enrollee cor Timeliness of preauthorization reviews based on urgency Inappropriate setting for care, i.e. procedure done in an outpatient setting that sh be performed in an inpatient setting Criteria for experimental care Unnecessary tests or lack of appropriate diagnostic tests	
1 Denial of medically appropriate services covered within the enrollee contract 2 Limitations on hospital length of stays for stays covered within the enrollee col 3 Timeliness of preauthorization reviews based on urgency Inappropriate setting for care, i.e. procedure done in an outpatient setting that sh be performed in an inpatient setting 5 Criteria for experimental care 6 Unnecessary tests or lack of appropriate diagnostic tests	
Limitations on hospital length of stays for stays covered within the enrollee col Timeliness of preauthorization reviews based on urgency Inappropriate setting for care, i.e. procedure done in an outpatient setting that she be performed in an inpatient setting Criteria for experimental care Unnecessary tests or lack of appropriate diagnostic tests	
Timeliness of preauthorization reviews based on urgency Inappropriate setting for care, i.e. procedure done in an outpatient setting that sh be performed in an inpatient setting Criteria for experimental care Unnecessary tests or lack of appropriate diagnostic tests	
Timeliness of preauthorization reviews based on urgency Inappropriate setting for care, i.e. procedure done in an outpatient setting that sh be performed in an inpatient setting Criteria for experimental care Unnecessary tests or lack of appropriate diagnostic tests	
Inappropriate setting for care, i.e. procedure done in an outpatient setting that sh be performed in an inpatient setting Criteria for experimental care Unnecessary tests or lack of appropriate diagnostic tests	ould
4 be performed in an inpatient setting 5 Criteria for experimental care 6 Unnecessary tests or lack of appropriate diagnostic tests	
6 Unnecessary tests or lack of appropriate diagnostic tests	
, , , , , ,	
Defination specialist referrals allowed within the contract	
8 Denial of emergency room care allowed within the contract	
Failure to adequately document and make available to the members reasons to	or
9 denial	
10 Unexplained death	
Denial of care for serious injuries or illnesses, the natural history of which, if unti 11 are likely to result in death or to progress to a more severe form	eated
12 Organ transplant criteria questioned	
C. Practitioners/Providers	
1 Appropriateness of diagnosis and/or care 2 Appropriateness of credentials to treat	
Failure to observe professional standards of care, state and/or federal regulation	ons
3 governing health care quality	,
4 Unsanitary physical environment	
5 Failure to observe sterile techniques or universal precautions	
Medical records - failure to keep accurate and legible records, to keep them confidential and to allow patient access	
7 Failure to coordinate care (example - appropriate discharge planning)	
D. Administrative/Health Carrier Service	
1 Inadequate, incomplete, or untimely response to concerns by health carrier sta	
Conflict of application of health carrier policies and procedures with evidence of	
Conflict of application of health carrier policies and procedures with evidence coverage or policy	
coverage or policy Breach of confidentiality Lack of access/explanation of to health carrier complaint and grievance process	of
coverage or policy Breach of confidentiality Lack of access/explanation of to health carrier complaint and grievance procedure.	of
coverage or policy Breach of confidentiality Lack of access/explanation of to health carrier complaint and grievance proced Incomplete or absent health carrier enrollee notification	of dures
2 coverage or policy 3 Breach of confidentiality 4 Lack of access/explanation of to health carrier complaint and grievance proced 5 Incomplete or absent health carrier enrollee notification Plan documents (evidence of coverage, enrollment information, insurance carrieceived	of dures
2 coverage or policy 3 Breach of confidentiality 4 Lack of access/explanation of to health carrier complaint and grievance proced 5 Incomplete or absent health carrier enrollee notification Plan documents (evidence of coverage, enrollment information, insurance carreceived 7 Enrollee did not understand available benefits	dures
2 coverage or policy 3 Breach of confidentiality 4 Lack of access/explanation of to health carrier complaint and grievance proced 5 Incomplete or absent health carrier enrollee notification 6 Plan documents (evidence of coverage, enrollment information, insurance carreceived 7 Enrollee did not understand available benefits Enrollee claimed plan staff members were not responsive to request for assist	dures
2 coverage or policy 3 Breach of confidentiality 4 Lack of access/explanation of to health carrier complaint and grievance proced 5 Incomplete or absent health carrier enrollee notification Plan documents (evidence of coverage, enrollment information, insurance carreceived 7 Enrollee did not understand available benefits	dures
2 coverage or policy 3 Breach of confidentiality 4 Lack of access/explanation of to health carrier complaint and grievance proced 5 Incomplete or absent health carrier enrollee notification Plan documents (evidence of coverage, enrollment information, insurance carreceived 7 Enrollee did not understand available benefits Enrollee claimed plan staff members were not responsive to request for assist or phone calls or letters were not answered 9 Marketing or other plan material was not clear Complaints and appeals, formal or informal, were not responded to within requ	dures d) not
2 coverage or policy 3 Breach of confidentiality 4 Lack of access/explanation of to health carrier complaint and grievance proced 5 Incomplete or absent health carrier enrollee notification Plan documents (evidence of coverage, enrollment information, insurance carreceived 7 Enrollee did not understand available benefits Enrollee claimed plan staff members were not responsive to request for assist or phone calls or letters were not answered 9 Marketing or other plan material was not clear	dures d) not
2 coverage or policy 3 Breach of confidentiality 4 Lack of access/explanation of to health carrier complaint and grievance proced 5 Incomplete or absent health carrier enrollee notification Plan documents (evidence of coverage, enrollment information, insurance carreceived 7 Enrollee did not understand available benefits Enrollee claimed plan staff members were not responsive to request for assist or phone calls or letters were not answered 9 Marketing or other plan material was not clear Complaints and appeals, formal or informal, were not responded to within requ	dures d) not
2 coverage or policy 3 Breach of confidentiality 4 Lack of access/explanation of to health carrier complaint and grievance proced 5 Incomplete or absent health carrier enrollee notification Plan documents (evidence of coverage, enrollment information, insurance carreceived 7 Enrollee did not understand available benefits Enrollee claimed plan staff members were not responsive to request for assist or phone calls or letters were not answered 9 Marketing or other plan material was not clear Complaints and appeals, formal or informal, were not responded to within requ	dures d) not
2 coverage or policy 3 Breach of confidentiality 4 Lack of access/explanation of to health carrier complaint and grievance proced 5 Incomplete or absent health carrier enrollee notification Plan documents (evidence of coverage, enrollment information, insurance carreceived 7 Enrollee did not understand available benefits Enrollee claimed plan staff members were not responsive to request for assist or phone calls or letters were not answered 9 Marketing or other plan material was not clear Complaints and appeals, formal or informal, were not responded to within requirements or were not adequately answered E. Claim Processing, unrelated to utilization review 1 Claim not paid in full, unrelated to utilization review decision	dures d) not
2 coverage or policy 3 Breach of confidentiality 4 Lack of access/explanation of to health carrier complaint and grievance proced 5 Incomplete or absent health carrier enrollee notification Plan documents (evidence of coverage, enrollment information, insurance carreceived 7 Enrollee did not understand available benefits Enrollee claimed plan staff members were not responsive to request for assist or phone calls or letters were not answered 9 Marketing or other plan material was not clear Complaints and appeals, formal or informal, were not responded to within requirements or were not adequately answered E. Claim Processing, unrelated to utilization review	dures d) not
2 coverage or policy 3 Breach of confidentiality 4 Lack of access/explanation of to health carrier complaint and grievance proced 5 Incomplete or absent health carrier enrollee notification Plan documents (evidence of coverage, enrollment information, insurance carreceived 7 Enrollee did not understand available benefits Enrollee claimed plan staff members were not responsive to request for assist or phone calls or letters were not answered 9 Marketing or other plan material was not clear Complaints and appeals, formal or informal, were not responded to within requirements or were not adequately answered E. Claim Processing, unrelated to utilization review 1 Claim not paid in full, unrelated to utilization review decision	dures d) not ance,
2 coverage or policy 3 Breach of confidentiality 4 Lack of access/explanation of to health carrier complaint and grievance proced 5 Incomplete or absent health carrier enrollee notification 6 Plan documents (evidence of coverage, enrollment information, insurance carreceived 7 Enrollee did not understand available benefits 6 Enrollee claimed plan staff members were not responsive to request for assist or phone calls or letters were not answered 9 Marketing or other plan material was not clear Complaints and appeals, formal or informal, were not responded to within requitime frames, or were not adequately answered 1 Claim not paid in full, unrelated to utilization review 2 Claim not paid in a timely manner 3 Claim processed incorrectly, or an incorrect copayment or deductible was asset	dures d) not ance,
2 coverage or policy 3 Breach of confidentiality 4 Lack of access/explanation of to health carrier complaint and grievance proces 5 Incomplete or absent health carrier enrollee notification 6 Plan documents (evidence of coverage, enrollment information, insurance carrieceived 7 Enrollee did not understand available benefits 6 Enrollee claimed plan staff members were not responsive to request for assist or phone calls or letters were not answered 9 Marketing or other plan material was not clear 10 Complaints and appeals, formal or informal, were not responded to within requitime frames, or were not adequately answered 1 Claim not paid in full, unrelated to utilization review 2 Claim not paid in a timely manner 3 Claim processed incorrectly, or an incorrect copayment or deductible was asset of Claim was denied because of pre-existing condition Enrollee held responsible contrary to "hold harmless" contractual agreement between the contrary to "hold harmless" contractual agreement between the contrary to "hold harmless" contractual agreement between the contractual agreement betwe	dures d) not ance,
2 coverage or policy 3 Breach of confidentiality 4 Lack of access/explanation of to health carrier complaint and grievance process 5 Incomplete or absent health carrier enrollee notification Plan documents (evidence of coverage, enrollment information, insurance carrieceived 7 Enrollee did not understand available benefits Enrollee claimed plan staff members were not responsive to request for assist or phone calls or letters were not answered 9 Marketing or other plan material was not clear Complaints and appeals, formal or informal, were not responded to within requitine frames, or were not adequately answered E. Claim Processing, unrelated to utilization review 1 Claim not paid in full, unrelated to utilization review decision 2 Claim processed incorrectly, or an incorrect copayment or deductible was asset 4 Claim was denied because of pre-existing condition	dures d) not ance,

ADDENDUM

Network Adequacy Parity Analysis

Senate Bill 280 (2020 Acts of Assembly Chapter Text (CHAP0847)) added a network adequacy reporting requirement to the previously developed reporting requirements.

The Bureau looked to the information contained in the Annual Mental Health Parity (MHP) data call to attempt to answer the question of network adequacy in the context of mental health parity.

Complaint information is collected separately for

- Medical/Surgical (M/S) Benefits,
- Mental Health (MH) Benefits, and
- Substance Use Disorders (SUD).

Comparing the complaint ratios for access to health services between these three categories could point to possible disparities in mental health or substance use disorder network adequacy if the ratio of complaints is higher for these categories than it is for medical surgical and there are a sufficient number of complaints for results to be credible.

Claims Data Table 1

Category	Total Claims Presented in 2019	% of Total Claims Presented in 2019	Total Complaints in 2019	Ratio of Complaints to Total Claims
M/S	38,802,136	91.4%	10,504	1 in 3,694
МН	3,178,233	7.5%	252	1 in 12,612
SUD	485,064	1.1%	56	1 in 8,662
Total	42,465,433	100.0%	10,812	1 in 3,927

According to this data, medical surgical claimants submit more complaints than mental health or substance use disorder claimants, based on the ratio of complaints to total claims. The numbers for this factor do not suggest the presence of disparate treatment.

The data call also collects information on consumer complaints broken down into subcategories, including one related to access to health services. This category includes out-of-network service provision, availability and timeliness of appointments, and availability of

providers, all of which can lend insight into network utilization and adequacy. Complaint Data Table 1 shows the access to health services complaints.

Complaint Data Table 1

Complaint Type	Mental Health	Medical Surgical	Substance Use Disorder
Access to Health Care Services	13.5%	4.7%	1.8%
Access to Health Care Services	34 of 252	496 of 10,504	1 of 56

The metal health complaint ratio is nearly triple that of the medical/surgical ratio. However, the fact that there were only 34 total mental health complaints and one substance use disorder complaint, related to Access to Health Care Services, raises credibility issues that prevent concluding the existence of outright disparity from this single observation.

Research into network adequacy determination for any service points to in-network (INN) versus out-of-network (OON) provider availability as a significant part of any discussions of network adequacy and ultimately mental health and substance use disorder parity. In recognition of this, the Bureau, with input from the health carriers, developed a supplemental data call issued in addition to the call producing the above data. This data call was intended to provide information to see if the Bureau could identify significant differentials between medical/surgical provider networks and those of mental health and substance use disorder networks.

Carriers were asked to identify, broken out by medical/surgical, mental health, and substance use disorders the number of unique individual or group providers or facilities in-network, in-network and receiving any payment in 2019, out-of-network and receiving payment in 2019, and out-of-network and denied payment for being out-of-network in 2019.

The data call was based on the logic that potential disparities could be identified if provider networks did not include sufficient numbers of providers for patients to easily access care. This is important because the previously collected information only dealt with complaints, which did not provide sufficient information to conclude that networks were disparately inadequate to the point of denying access to care.

Carriers were also asked to identify if their networks had received accreditation from any of the nationally recognized accreditation organizations.

The network adequacy provisions of Senate Bill 280 became effective July 1, 2020. The Bureau's data call was due August 1, 2020 and was sent to the same 16 carriers reporting data

under the existing data call. COVID-19 has impacted the information technology resources of many businesses, including health insurance carriers. While the existing data call was already programed and in process prior to the pandemic, the new data call required resources and raised questions that socially distanced work rules made the completion of the reports in time to meet the September 1, 2020 reporting deadline problematic. Despite this, 14 of the 16 carriers were able to provide reports for analysis, with the other two working to comply as soon as practicable.

With 14 responses available for analysis, it became apparent that additional work may be required to perfect the data collected, which we intend to do beyond the September 1, 2020 date. The Bureau is providing preliminary analysis of the received data in the interim and will continue to work with the carriers on refining our analysis.

One of the primary problems in identifying the network adequacy for each carrier is that many mental health professionals also provide substance use disorder services, which could result in double counting with one provider being identified twice.

Network Adequacy Table 1:

A.		В.	C.	D.	E.
% of INN Providers receiving Payment in 2019 (Active Participants)		% of OON Providers Paid	% of OON Providers Denied Payment Due to being Out-of- Network	# Member per Month to the # of INN Providers	% of Total Claims in 2019
M/S	86.3%	12.9%	2.8%	62	91.4%
MH	78.4%	15.4%	1.9%	235	7.5%
SUD	95.1%	8.5%	1.0%	247	1.1%

Network adequacy measurements can be skewed if only a fraction of providers listed as in-network providers are treating patients. To measure this factor, the Bureau requested information from health carriers on the total number of providers in-network, along with the number of the in-network providers actually paid for services in 2019. This information is shown in Column A as a percentage of the total network. The highest active provider participation is for substance use disorder benefits, with medical/surgical and mental health still showing greater than 75% of network providers with active participation. From this information, the Bureau does not see anything in this factor that would point to network disparity issues.

The Bureau also asked for information to identify, when compared to in-network provider

payments, the extent to which members go to out-of-network providers to obtain services. Column B shows that substance use disorder has the lowest level of providers paid out-of-network, with medical/surgical considerably higher, and mental health the highest. This confirms that it is the most difficult for a consumer to find their desired mental health provider in-network than for either of the other two categories

Column C shows the percentage of out-of-network providers denied payment due to not participating in a network. Medical/surgical has the highest number, with mental health and substance use disorder trailing behind correspondingly.

Columns B and C highlight an area for which additional information may need to be collected to determine if these percentages change over time – however, with only one year of data the Bureau cannot say that this creates an atmosphere of disparate treatment.

Column D shows that the number of members to each substance use disorder in-network provider is six times the number of members to each medical/surgical in-network provider. The number of members to mental health and substance use disorder providers in-network is nearly four times that of medical/surgical providers. This is not unfavorable when compared to the fact that, as shown in column E of Table 1, medical/surgical benefit claims are filed at a rate of one substance use disorder claim to eight mental health claims to 91 medical/surgical claims, it makes sense that any network would need more medical/surgical providers for adequate provision of services to its members. Because of this, the Bureau does not find any indication of disparity from these numbers.

Conclusion

This is the Bureau's and the carrier's first data collection effort to assist in determining if network adequacy parity between Medical/Surgical, Mental Health, and Substance Use Disorder benefits exists. Due to the newness of the endeavor, the Bureau believes that additional work and refinement of data collection and composition is necessary to better report findings. As such, the Bureau has provided preliminary analysis in this report and will continue to develop the issue in future reports.